

Industrial 4/8-Port Multi-Gigabit (802.3bt PoE) + 2/4-Port 10G SFP+ Fthernet Switch



Reliable Industrial Ethernet Networks with 10G Fiber, and Plug and Play Configuration

Featuring Plug and Play and 10G SFP+ uplink ports, PLANET IGS-1000 Industrial-grade, DIN-rail type Unmanaged Gigabit Ethernet Switch is perfect for heavy industrial environments. The IGS-1000-8T4X and IGS-1000-8UP4X feature eight 10/100/1000BASE-T ports and four auto-detected 1G/2.5G/10GBASE-X SFP+ fiber optic uplink ports. The IGS-1000-4UP2X features four 10/100/1000/2500BASE-T ports and two auto-detected 1G/2.5G/100/10GBASE-X SFP+ fiber optic uplink ports that provide long-distance, high-speed and stable data transmission for the IoT and AloT next-generation networks.

The IGS-1000 Series is designed with redundant power system and is able to operate reliably, stably and quietly in any hardened environment without affecting its performance and operating temperature ranging from **-40 to 75 degrees C** in a rugged IP30 metal housing. Though it includes robust features designed for industrial Ethernet networks, its Plug and Play makes configuration easy.



10Gbps Fiber Ports and Multiple Dual Speed Ports Deliver High-speed Networking

Featuring a 10Gbps uplink, the IGS-1000 Series is suitable for connecting to an industrial backbone or high-capacity servers. Operating flawlessly across an extensive temperature range, it guarantees a non-blocking switch fabric, delivering astonishing wire-speed throughput of up to **96Gbps**. The 10G fiber port serves as a backbone for high-bandwidth applications, such as video streaming, cloud computing, and virtualization, ensuring seamless and swift data transmission. This transformative capability simplifies the process of industrial LAN upgrades, efficiently catering to escalating bandwidth requirements.

Interface

- IGS-1000-8T4X and IGS-1000-8UP4X
 - 8 10/100/1000BASE-T RJ45 copper ports
 - 4 10GBASE-X SFP+ slots, compatible with 1000BASE-X and 2500BASE-X SFP
- IGS-1000-4UP2X
 - 4 10/100/1000/2500 BASE-T RJ45 copper ports
 - 2 10GBASE-X SFP+ slots, compatible with 100/1000/2500BASE-X SFP

Power over Ethernet (For IGS-1000-4UP2X and IGS-1000-8UP4X)

- Complies with IEEE 802.3bt PoE++ type 4 PSE
- · Backward compatible with IEEE 802.3at PoE+
- Up to 8 ports of IEEE 802.3at/bt devices powered (For IGS-1000-8UP4X)
- Up to 4 ports of IEEE 802.3at/bt devices powered (For IGS-1000-4UP2X)
- Up to 360-watt PoE budget
- · Supports PoE power up to 95 watts for each PoE port
- Each port supports 48~54V DC power to PoE powered device
- · Auto detects powered device (PD)
- Auto detects IEEE 802.3bt equipment and protects devices from being damaged by incorrect installation
- Circuit protection prevents power interference between ports
- · Remote power feeding up to 100m

Industrial hardened design

- IP30 aluminum case
- · DIN-rail and wall-mount designs
- · Fault alarm for power input failed
- Supports ESD ±4KV contact and ±8KV air DC Ethernet protection
- · Supports surge protection up to ±5KV
- -40 to 75 degrees C operating temperature
- 9~48V DC redundant power with reverse polarity protection (For IGS-1000-8T4X)
- 48~54V DC redundant power with reverse polarity protection (For IGS-1000-8UP4X and IGS-1000-4UP2X)



10G Fiber-optic Linking Capability Enables Extension of Network Deployment

The SFP+ slot of the IGS-1000 Series is compatible with 10GBASE-SR or 10GBASE-LR (Small Form Factor Pluggable) fiber-optic transceiver. The fiber optic uplink capability guarantees the throughput to all nodes hooked into the network and the 10 Gigabit Ethernet distance can be extended from 300 meters (multimode fiber cable) to 2/10/20/40/60/70/80 kilometers (single-mode fiber cable). It is ideal for applications within the data centers and distributions

Optic Mode	Connector Type	Distance	1000/10G
Multi-mode	Duplex LC	300m	4
Single mode	Duplex LC	2/10/20/40/60/80km	4
Single mode WDM	Simplex LC	10/20/40/60/70km	4

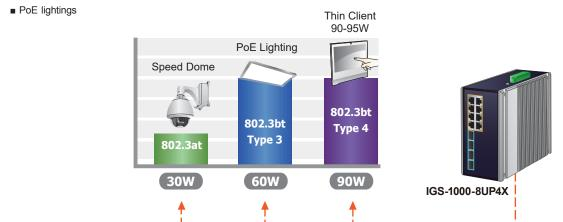
Layer 2 Switching

- Features Store-and-Forward mode with wire-speed filtering and forwarding rates
- IEEE 802.3x flow control for full duplex operation and back pressure for half duplex operation
- 16K MAC address table size (For IGS-1000-8T4X and IGS-1000-8UP4X)
- 4K MAC address table size (For IGS-1000-4UP2X)
- 12K jumbo frame
- IEEE 802.1Q VLAN transparency
- · Automatic address learning and address aging
- · Supports CSMA/CD protocol

802.3bt PoE++ 90~95-watt Power over 4-pair UTP Solution (For IGS-1000-8UP4X and IGS-1000-4UP2X)

As the IGS-1000-8UP4X and IGS-1000-4UP2X adopt the **IEEE 802.3bt PoE++** standard technology, they are capable to source up to 95 watts of power by using all the four pairs of standard Cat5e/6 Ethernet cabling to deliver power and full-speed data to each remote PoE compliant powered device (PD). They possess triple amount of power capability more than the conventional 802.3at PoE+ and is an ideal solution to satisfy the growing demand for higher power consuming network PDs, such as:

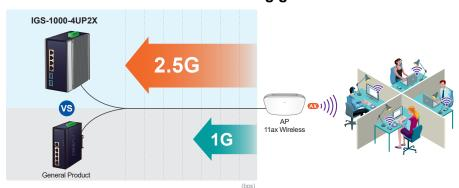
- PoE PTZ speed dome cameras
- Thin clients
- AIO (all-in-one) touch PCs, point of sale (POS) and information kiosks
- Remote digital signage displays



2.5Gbps Capability for Diversified Bandwidth Applications (For IGS-1000-4UP2X)

With terminal access rates of 802. 11ax/be wireless APs reaching up to 1.2Gbps to 3.6Gbps, Gigabit ports no longer suffice. The IGS-1000-4UP2X supports 2.5Gbps capability and 802.3at/bt PoE output, enabling it to deliver both high-speed data and power over existing CAT5e Ethernet cables to devices such as APs and IP cameras. It provides the speed you need and features Plug and Play for easy installation.


New Generation of Multigigabit Switch





Intelligent LED Indicator for Real-time PoE Usage (For IGS-1000-8UP4X and IGS-1000-4UP2X)

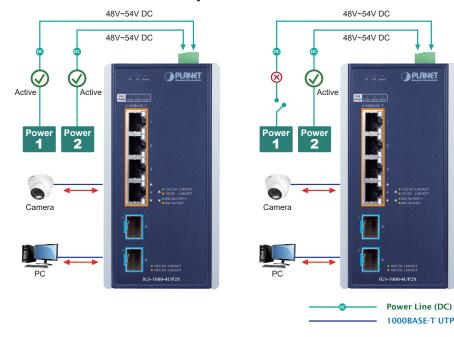
The IGS-1000-8UP4X and IGS-1000-4UP2X help users to monitor the current status of PoE power usage easily and efficiently via its advanced LED indicator. On the front panel of the IGS-1000-8UP4X, there are four different power usage LED indicators indicating 90W, 180W, 270W, and 360W. On the front panel of the IGS-1000-4UP2X, there are three different power usage LED indicators indicating 120W, 240W, and 360W.



Dual Power Input for High Availability Network System

The IGS-1000 Series features a strong dual power input system with 9~48V DC (IGS-1000-8UP4X and IGS-1000-4UP2X support 48~54V DC) to enhance system reliability and uptime. In the example below, when power supply 1 fails to work, the hardware failover function will be activated automatically to keep powering the IGS-1000 Series via power supply 2 alternatively without any loss of operation.

Non-stop Ethernet Service Dual Power Input with Auto Failover





Environmentally Hardened Design

With the **IP30** metal industrial case, the IGS-1000 Series provides a high level of immunity against electromagnetic interference and heavy electrical surges which are usually found on plant floors or in curb-side traffic control cabinets without air conditioning. It features a ventilated construction in which a cooling fan is not necessary, thereby making its operation noiseless. Being able to operate under the temperature range from **-40 to 75 degrees C**, the IGS-1000 Series can be placed in almost any difficult environment.

Robust Protection

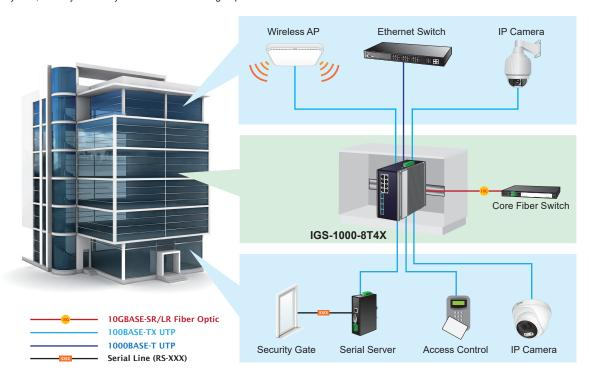
The IGS-1000-8T4X and IGS-1000-8UP4X provide contact discharge of ±6KV DC and air discharge of ±8KV DC for Ethernet ESD protection. They also support ±6KV surge immunity to improve product stability and protects users' networks from devastating ESD attacks, making sure the flow of operation does not fluctuate.

The IGS-1000-4UP2X provides contact discharge of ±4KV DC and air discharge of ±8KV DC DC for Ethernet ESD protection. It also supports ±5KV surge immunity to improve product stability and protects users' networks from devastating ESD attacks, making sure the flow of operation does not fluctuate.

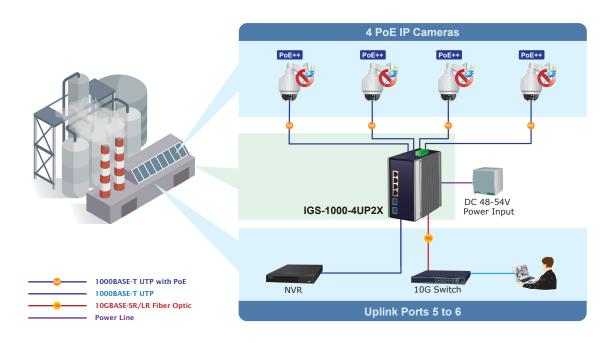
Applications

Industrial-grade Switch for Building Automation and Security

The IGS-1000 Series' IP30-rated metal case is particularly designed for heavy industries, such as factories, harbors, warehouses, and more. Suitable for buildings where security is strictly enforced, the IGS-1000-8T4X and IGS-1000-8UP4X come with 8 1000BASE-T ports and 4 10GBASE-X SFP+ fiber optic uplink interfaces. The IGS-1000-4UP2X with 4 2500BASE-T ports and 2 10GBASE-X SFP+ fiber optic uplink interfaces can easily build an IP phone system, IP surveillance system, security control system and wireless AP group in the harsh Industrial environment.

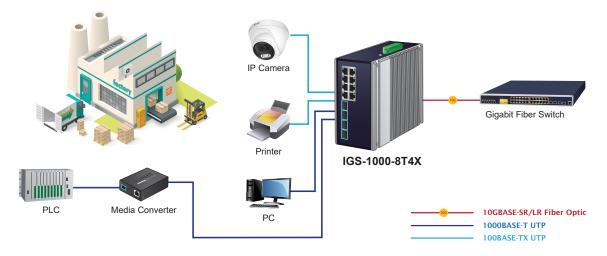




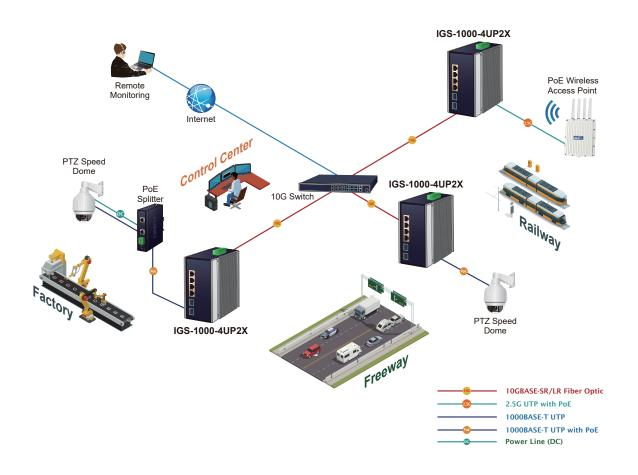


Designed for Heavy Industries

The IGS-1000 Series' IP30-rated metal case is particularly designed for heavy industries, such as factories, harbors, warehouses, and more. When installed at these establishments, it can enhance the work performance of these establishments by speedily transferring incoming and outgoing data.

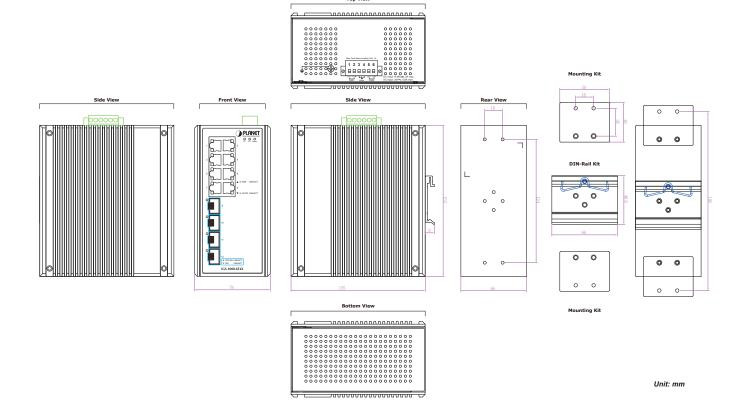






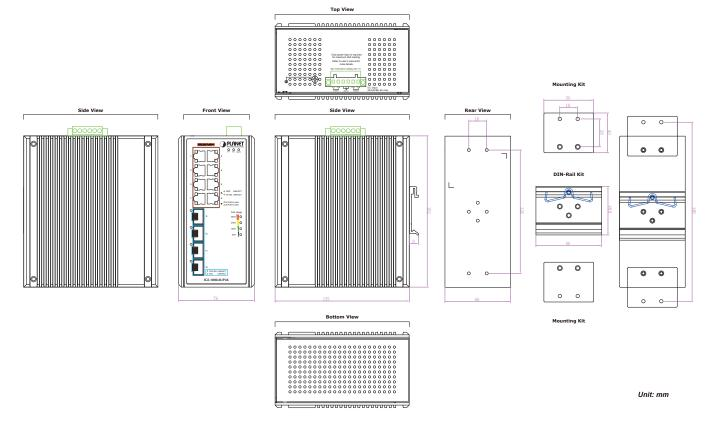
Dimensions

■ IGS-1000-8T4X

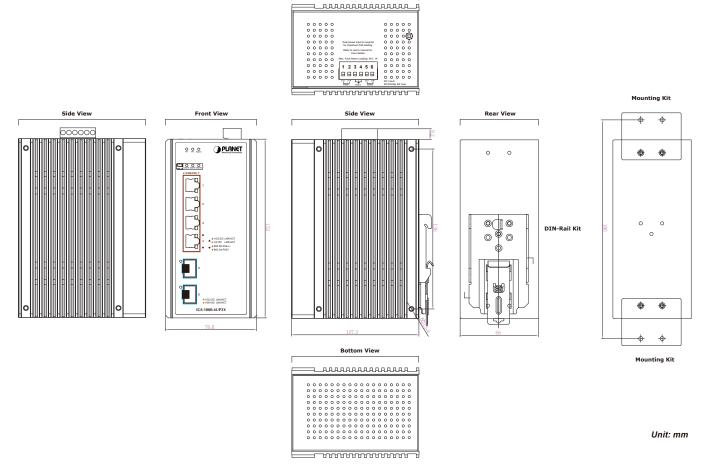




■ IGS-1000-8UP4X



■ IGS-1000-4UP2X





Specifications

-			
Model	IGS-1000-8T4X	IGS-1000-8UP4X	IGS-1000-4UP2X
Hardware Specifications			
Copper Ports	8 10/100/1000BASET RJ45 auto-MDI/MD	DI-X ports	4 10/100/1000/2500BASET RJ45 auto-MDI/MDI-X ports
SFP+ Slots	·	4 10GBASE-X SFP+ interfaces (Ports 9 to 12) Backward compatible with 1000BASE-X SFP and 2500BASE-X SFP	
Connector	Removable 6-pin terminal block Pin 1/2 for Power 1 Pin 3/4 for fault alarm Pin 5/6 for Power 2	Pin 1/2 for Power 1 Pin 3/4 for fault alarm	
Power Requirements	9~48V DC, 4A max. / 24V AC Redundant power with reverse polarity protection	Redundant power with reverse polarity Redundant power with reverse polarity protection	
Power Consumption	Max. 5 watts/17BTU (System on) Max. 14.73 watts/50.2BTU (Ethernet Full Loading)	Max. 8.69 watts/29.63BTU (System on) Max. 387.2 watts/1320BTU (Ethernet + PoE Full Loading)	Max. 4.86 watts/16.6BTU (System on) Max. 372 watts/1268.5BTU (Ethernet + PoE Full Loading)
Dimensions (W x D x H)	76 x 135 x 152 mm		76.8 x 107.3 x 152 mm
Weight	1211g	1352g	1018g
Enclosure	IP30 aluminum case		
Installation	DIN-rail kit and wall-mount kit		
ESD Protection	±8KV air gap discharge ±4KV contact discharge		
Surge Immunity	±5KV	·	
LED Indicators Switch Specifications	System: P1, P2 (Green), Alarm (Red) 10/100/1000BASE-T RJ45 Interfaces (Port 1 to Port 8): 1000Mbps LNK/ACT (Green) 10/100Mbps LNK/ACT (Amber) 1G/2.5G/10Gbps SFP+ Interfaces (Port 9 to Port 12): 1G/2.5G LNK/ACT (Green) 10G LNK/ACT (Amber)	System: P1, P2 (Green), Alarm (Red) 10/100/1000BASE-T RJ45 Ports (Ports 1 to 8): 1000Mbps LNK/ACT (Green) 10/100Mbps LNK/ACT (Amber) 802.3bt PoE-in-Use (Green) 802.3at PoE-in-Use (Amber) 1G/2.5G/10Gbps SFP+ Ports (Ports 9 to 12): 1G/2.5G LNK/ACT (Green) 10G LNK/ACT (Amber) PoE Usage: 90W, 180W, 270W, 360W (Amber)	System: P1, P2 (Green), Alarm (Red) 10/100/1000/2500BASE-T RJ45 Ports (Ports 1 to 4): 1000/2500Mbps LNK/ACT (Green) 10/100Mbps LNK/ACT (Amber) 802.3bt PoE-in-Use (Green) 802.3at PoE-in-Use (Amber) 100/1G/2.5G/10Gbps SFP+ Ports (Ports 5 to 6): 1G/2.5G LNK/ACT (Green) 100/10G LNK/ACT (Amber) PoE Usage: 120W, 240W, 360W (Amber)
Switch Architecture	Store-and-Forward		
Switch Fabric	96Gbps		60Gbps
Throughput (packet per second)	71.43Mpps@64bytes		44.462Mpps@64bytes
Address Table	16K entries		4K entries
Buffer Memory	12M bits on-chip buffer memory		8M bits on-chip buffer memory
Jumbo Frame	9Kbytes		12Kbytes
Cambo France			121NDytes
Flow Control	Back pressure for half duplex IEEE 802.3x pause frame for full duplex		
Power over Ethernet			
PoE Standard	IEEE 802.3bt PoE++ PSE IEEE 802.3at PoE+ PSE		
PoE Power Supply Type		802.3bt, End-span + Mid-span	
PoE Power Output		95 watts max.	
Power Pin Assignment		End-span+ Mid-span:1/2(-), 3/6(+), 4/5((+), 7/8(-)
PoE Power Budget (max.)		Single power input: 240W maximum	
Standards Conformance		·	
Regulatory Compliance	FCC Part 15 Class A, CE		
. J, 10p	22.2		



Stability Testing	IEC 60068-2-32 (free fall)
	IEC 60068-2-27 (shock)
	IEC 60068-2-6 (vibration)
	IEEE 802.3 Ethernet
	IEEE 802.3u Fast Ethernet
	IEEE 802.3ab Gigabit Ethernet
	IEEE 802.3z Gigabit SX/LX
	IEEE 802.3ae 10 Gigabit Ethernet
Ohandarda Oarenlianaa	IEEE 802.3x Full-Duplex Flow Control
Standards Compliance	IEEE 802.3bt Power over Ethernet Plus Plus PSE
	IEEE 802.3at Power over Ethernet Plus PSE
	IEEE 802.3af Power over Ethernet Plus
	IEEE 802.3az Energy Efficient Ethernet
	IEEE 802.1p Class of Service
	IEEE 802.3bz 2.5GBASE-T (For IGS-1000-4UP2X)
Environment	
Temperature	Operating: -40~75 degrees C
	Storage: -40~75 degrees C
Humidity	Operating: 5~90% (non-condensing)
	Storage: 5~90% (non-condensing)

Ordering Information

IGS-1000-8T4X	Industrial 8-Port 10/100/1000T + 4-Port 10G SFP+ Ethernet Switch
IGS-1000-8UP4X	Industrial 8-Port 10/100/1000T 802.3bt PoE + 4-Port 10G SFP+ Ethernet Switch
IGS-1000-4UP2X	Industrial 4-Port 10/100/1000/2500T 802.3bt PoE + 2-Port 10G SFP+ Ethernet Switch

Related Product

IXT-900-2X1T	Industrial 2-Port 10GBASE-X SFP+ + 1-Port 10GBASE-T Managed Media Converter
IXT-900-1X1T	Industrial 1-Port 10GBASE-X SFP+ + 1-Port 10GBASE-T Managed Media Converter
IXT-900-2X1PD	Industrial 2-Port 10GBASE-X SFP+ + 1-Port 10GBASE-T PoE PD Managed Media Converter
IXT-900-2X	Industrial 2-Port 10GBASE-X SFP+ Managed Media Converter
IGUP-1205AT	Industrial 2-Port 100/1000X SFP to 1-Port 10/100/1000T 802.3bt PoE++ Media Converter
IGUP-2205AT	Industrial 2-Port 100/1000X SFP to 2-Port 10/100/1000T 802.3bt PoE++ Media Converter
IPOE-E302	Industrial 1-Port 802.3bt PoE++ to 2-Port 802.3at Gigabit PoE Extender
IPOE-E174	Industrial 1-Port Ultra PoE to 4-Port 802.3at PoE+ Extender
IPOE-175	Industrial 60W 802.3bt PoE++ Injector
IPOE-171-60W	Industrial Single-Port 802.3bt PoE++ Injector
IPOE-171-95W	industrial oringie i ort obz.obt i oz. · injector
IPOE-173S	Industrial Single-Port 10/100/1000Mbps
11 02 1700	802.3bt PoE++ Splitter



Available Modules for IGS-1000 series

10Gigabit Ethernet Transceiver

MTB-TSR	1-Port 10GBASE-SR SFP+ Fiber Optic Module - 300m (-40~85 degrees C)
MTB-TLR	1-Port 10GBASE-LR SFP+ Fiber Optic Module - 10km (-40~85 degrees C)
MTB-TLR40	1-Port 10GBASE-LR SFP+ Fiber Optic Module - 40km (-40~85 degrees C)
MTB-TSR2	1-Port 10GBASE-LR SFP+ Fiber Optic Module – 2km (-40~85 degrees C)
MTB-TLR20	1-Port 10GBASE-LR SFP+ Fiber Optic Module - 20km (-40~85 degrees C)
MTB-TLR60	1-Port 10GBASE-LR SFP+ Fiber Optic Module - 60km (-40~85 degrees C)
MTB-TLA20	1-Port 10GBASE-BX SFP+ Fiber Optic Module - 20km (TX:1270nm RX:1330nm) (-40~85 degrees C)
MTB-TLB20	1-Port 10GBASE-BX SFP+ Fiber Optic Module - 20km (TX:1330nm RX:1270nm) (-40~85 degrees C)
MTB-TLA40	1-Port 10GBASE-BX SFP+ Fiber Optic Module - 40km (TX:1270nm RX:1330nm) (-40~85 degrees C)
MTB-TLB40	1-Port 10GBASE-BX SFP+ Fiber Optic Module - 40km (TX:1330nm RX:1270nm) (-40~85 degrees C)
MTB-TLA60	1-Port 10GBASE-BX SFP+ Fiber Optic Module - 60km (TX:1270nm RX:1330nm) (-40~85 degrees C)
MTB-TLB60	1-Port 10GBASE-BX SFP+ Fiber Optic Module - 60km (TX:1330nm RX:1270nm) (-40~85 degrees C)

2.5Gigabit Ethernet Transceiver

MGB-2GTSR	2.5G SFP Transceiver (Multi-mode, 850nm, DDM, -40~85 degrees C) - 300m
MGB-2GTLA20	2.5G SFP Transceiver (Single mode WDM, TX:1310nm RX:1550nm, DDM, -40~85 degrees C) - 20km
MGB-2GTLB20	2.5G SFP Transceiver (Single mode WDM, TX:1550nm RX:1310nm, DDM, -40~85 degrees C) - 20km
MGB-2GTLR20	2.5G SFP Transceiver (Single mode, 1310nm, DDM, -40~85 degrees C) - 20km
MGB-2GTLR2	2.5G SFP Transceiver (Single mode, 1310nm, DDM, -40~85 degrees C) - 2km

Gigabit Ethernet Transceiver (1000BASE-X SFP)

MGB-TSX	SFP-Port 1000BASE-SX mini-GBIC module - 550m (-40~85 degrees C)
MGB-TSX2	SFP-Port 1000BASE-SX mini-GBIC module – 2km (-40~85 degrees C)
MGB-TLX	SFP-Port 1000BASE-LX mini-GBIC module - 20km (-40~85 degrees C)
MGB-TL40	SFP-Port 1000BASE-LX mini-GBIC module - 40km (-40~85 degrees C)
MGB-TL80	SFP-Port 1000BASE-LX mini-GBIC module - 80km (-40~85 degrees C)
MGB-TLA10	SFP-Port 1000BASE-BX (WDM, TX:1310nm) mini-GBIC module - 10km (-40~85 degrees C)
MGB-TLB10	SFP-Port 1000BASE-BX (WDM, TX:1550nm) mini-GBIC module - 10km (-40~85 degrees C)
MGB-TLA20	SFP-Port 1000BASE-BX (WDM, TX:1310nm) mini-GBIC module - 20km (-40~85 degrees C)
MGB-TLB20	SFP-Port 1000BASE-BX (WDM, TX:1550nm) mini-GBIC module - 20km (-40~85 degrees C)
MGB-TLA40	SFP-Port 1000BASE-BX (WDM, TX:1310nm) mini-GBIC module - 40km (-40~85 degrees C)
MGB-TLB40	SFP-Port 1000BASE-BX (WDM, TX:1550nm) mini-GBIC module - 40km (-40~85 degrees C)
MGB-TLA80	SFP-Port 1000BASE-BX (WDM, TX:1490nm) mini-GBIC module - 80km (-40~85 degrees C)
MGB-TLB80	SFP-Port 1000BASE-BX (WDM, TX:1550nm) mini-GBIC module - 80km (-40~85 degrees C)
MGB-TSA	SFP-Port 1000BASE-BX (WDM, TX:1310nm) mini-GBIC module - 2km (-40~85 degrees C)
MGB-TSB	SFP-Port 1000BASE-BX (WDM, TX:1550nm) mini-GBIC module - 2km (-40~85 degrees C)
MGB-TGT	SFP-Port 1000BASE-T Module – 100m (-40~85 degrees C)
MGB-TLA120	SFP-Port 1000BASE-BX (WDM, TX:1490nm) mini-GBIC module - 120km (-40~85 degrees C)
MGB-TLB120	SFP-Port 1000BASE-BX (WDM, TX:1550nm) mini-GBIC module - 120km (-40~85 degrees C)

Tel: 886-2-2219-9518 Email: sales@planet.com.tw Fax: 886-2-2219-9528 www.planet.com.tw

